
A Reader's Guide to

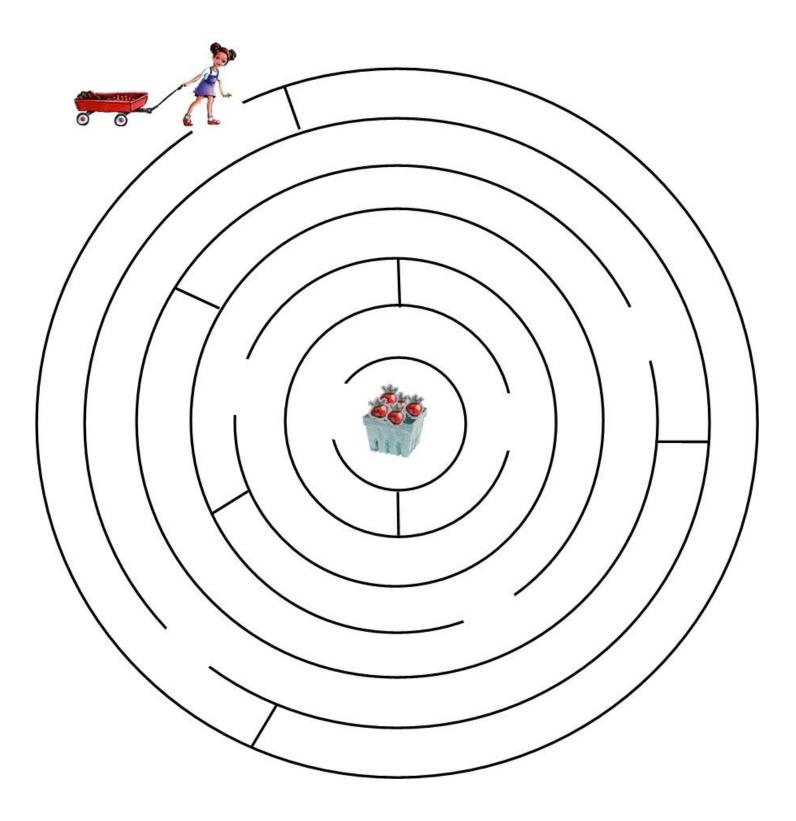
The Pie Contest: A Story with a Recipe


Written by Lisa Wilcke illustrated by Christine Karron

Reading *The Pie Contest* to your child is just one way to use this book. It can also serve as a launching pad for discussions. Here are some suggestions to get you started:

- ★ Maria and her mother are walking to the Farmers Market. Ask your child to name places where you walk.
- \star Ask which foods at the Farmers Market your child can name.
- \star Ask your child to name their favorite kind of dessert.
- ★ Maria usually helps pick out the food at the market. Ask how they like to help.
- ★ Maria helps at home in the kitchen. Ask your child how they would like to help.
- \star Ask your child to predict if Maria is going to win the pie contest.
- ★ In the story they keep track of who likes each pie best by putting beans in jars. Ask your child how else they might figure out who won. Ask which pie they would have picked. Talk about how many beans might be in each jar and which of those numbers are larger or smaller.
- ★ Maria cooks with love. Talk with your child about how your family shows love.
- ★ After you have read the book a few times have them "read" the story by using their own words and the pictures.








Sophie's Unscramble Challenge


English				Spanis	sh		
OEVL				мои	A R		
TREEC	S			AFR	SE		
ΕΡΙ				LSA	ΡSET		
						_	
ТТИСЕ	S O			SEE	OCRT		
						_	
ΤΚREAΜ				OCMREDA			
						-	
RWESA	RYTBR			000	CCUNRS	5	
		- WOR					
CONTEST	LOVE	MARKET			SECRET	STRAWBERRY	
	CONCURSO						
	CUNCURSU	INLJA	ITLK		FAJILL	JUCKLIU	




Sophie's Word Matching

Draw a line between the English and Spanish words that mean the same thing.

Mom	tomate
grandma	Mamá
Dad	comida
eat	secreto
pie	mercado
jar	arándano
bean	amor
tomato	comer
secret	tarro
peach	frijol
blueberry	abuelita
market	Papá
love	melocotón
food	pastel





Start at dot#1 and draw a line to dot#2, then dot#3 and up through all the numbers ending at dot#27. Once you are done, color the mystery fruit.

